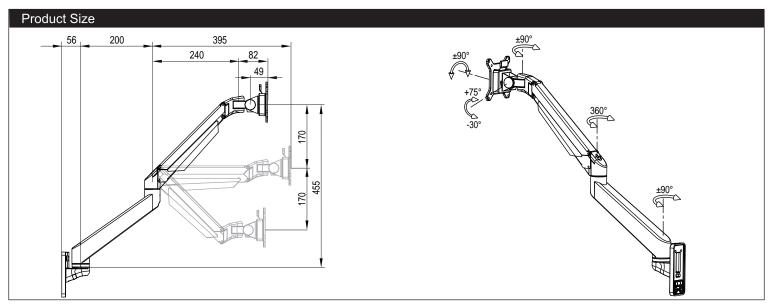
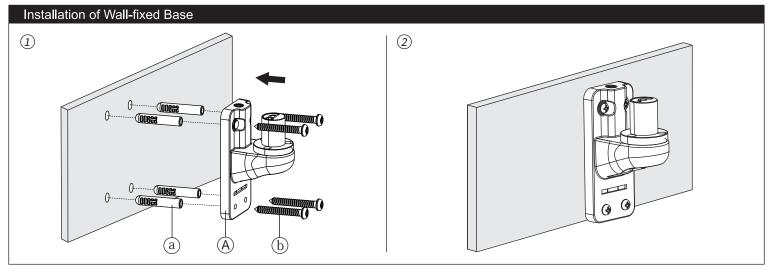
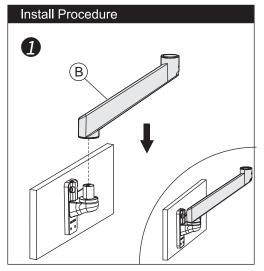
## LCD Monitor Arm / Installation Manual

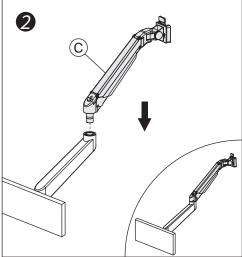
Product name: Articulating Monitor Arm Mount - Reach SKU:660REACH

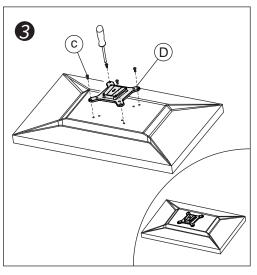
Product Specification											
Sketch		kg					o o o o		NW	GW	0 0
Item	Monitor size	Weight range (kg)	Lift(mm)	Tilt	Swivel	Pivot	VESA	Packing size (mm)	N.W(kg)	G.W(kg)	Hole layout (mm)
Specifica -tion	<b>≼</b> 30"	2-10	340	+75°~ -30°	±90°	±90°	75*75	Inner: 475*195*140	Inner: 2.6	Inner: 3.1	- 28.6x104
		8-20					100*100	Outside: 490*210*440 Inner/Outside: 3/1	Outside: 7.8	Outside: 9.8	

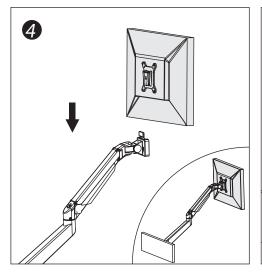


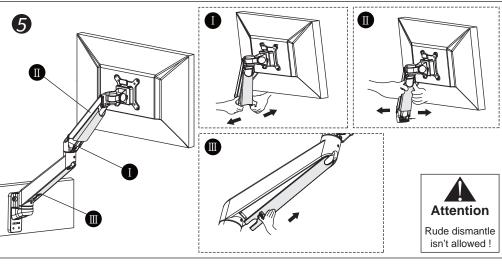


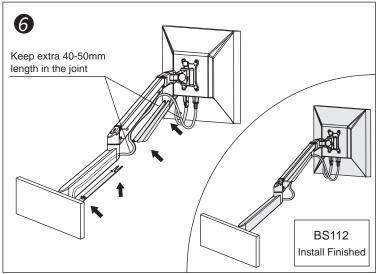




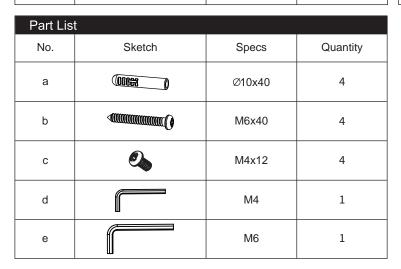


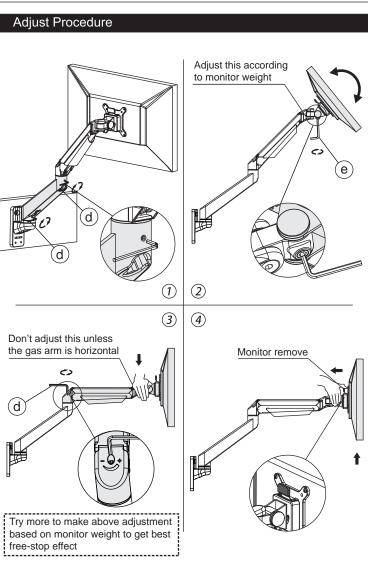






Module List								
No.	Sketch	Specs	Quantity					
А			1					
В			1					
С			1					
D			1					





## COMPULICKS

## IT Mount - Universal VESA mount SKU: SMP01

**Assembly Instructions** 

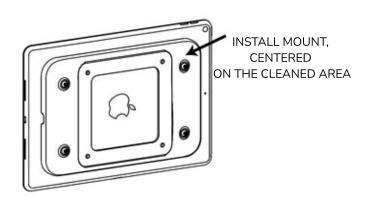


DENTIFY THE FIXING AREA, AND CLEAN WITH ALCOHOL PADS PROVIDED

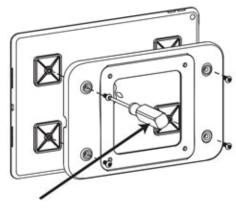
\*\*PEEL COVER TO EXPOSE ADHESIVE PAD\*\*

\*\*PEEL COVER TO EXPOSE ADHESIVE P

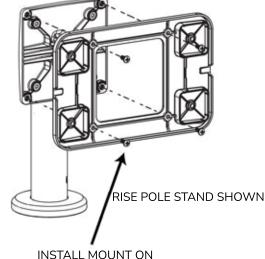
3 4 5



ACHIEVES FULL STRENGTH
AFTER 12 HOURS



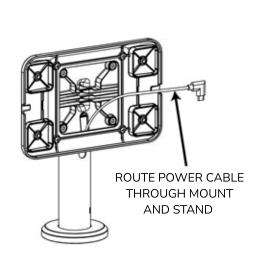
REMOVE MOUNT FROM DEVICE BY REMOVING M4 PIN TORX SCREWS USING PROVIDED T-15 SCREWDRIVER

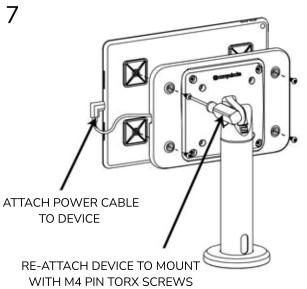


INSTALL MOUNT ON
ANY 100mm VESA COMPATIBLE STAND OR ARM
USING PROVIDED M4x10mm PHILLIPS PAN HEAD SCREWS

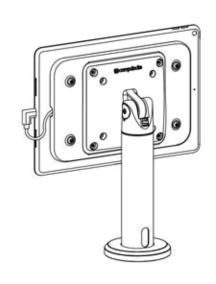


6

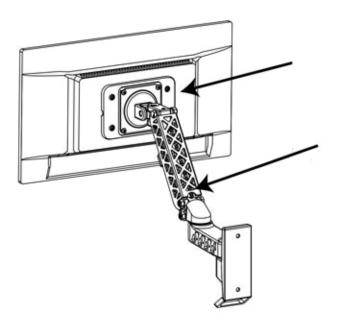




USING PROVIDED T-15 SCREWDRIVER

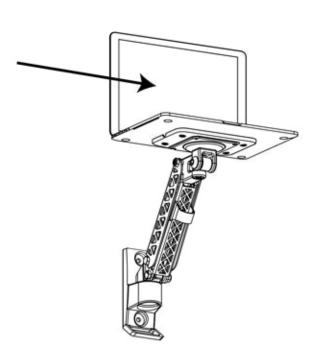


8



IT MOUNT CAN FIX TO ANY LAPTOP OR TABLET

IT MOUNT IS COMPATIBLE WITH ANY 100mm VESA STAND, ARM OR MOUNT





## Compatible With All Compulocks' Stands

